

- Do not bump, apply excessive stress or scratch the lamp, as the lamp is glass product filled with high pressure gas (otherwise it could cause an
- Do not open the lamp housing during lamp operation or until the lamp properly cooled down after the lamp is turned off. He internal pressure of the lamp is especially high when it operation and immediately after it is turned off (otherwise it could cause an injury from lamp breakage
- Do not touch the lamp during lamp operation or until the lamp properly cooled down after the lamp is turned off (otherwise it could cause a burn).
- Do not operate the lamp in close proximity to paper, cloth or any other combustible material during lamp operation or until the lamp properly cooled down after the lamp is turned off (otherwise it could cause a fire).





• Transport, store and dispose of lamps (including used lamps) in original packaging and the protective over if attached (otherwise it could cause an injury from lamp breakage)



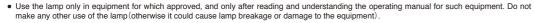


• Turn off the power supply to the lamp when installing or removing the lamp to or from equipment (otherwise it could cause an electric shock).



• Do not look directly or indirectly at the light from the lamp without adequate eye protection(otherwise it could cause eye pain or damage to vision).



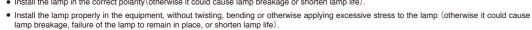


• Do not touch quartz envelope with bare hands. If quartz envelope is dirty, wipe with alcohol-soaked clean cloth (otherwise it could cause lamp breakage or shorten lamp life)

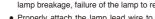


Do not subject the lamp to vibration or shock(otherwise it could cause lamp breakage or shorten lamp life).

- Do not throw away the original packaging and the protective cover if attached, as they will be needed in transporting or disposing of the lamp.
- Store the lamp in its original protective packaging and the protective cover if attached
- Transport the lamp In its original protective packaging and the protective cover if attached (otherwise it could cause lamp breakage)
- Before installing the lamp in equipment, make sure that there is no rust, burning or discoloration where electrical connections are made between
- Install the lamp in the correct polarity (otherwise it could cause lamp breakage or shorten lamp life)









Caution

- Properly attach the lamp lead wire to the terminal, and without applying excessive stress to the lamp(otherwise it could cause overheating or
  - Either leave the protective cover is attached, on the lamp during installation and remove it when installation is complete, or remove the protective
  - cover immediately prior to installation • Use proper care in installing or removing the lamp to avoid bumping the lamp against anything (otherwise it could cause lamp breakage or damage
  - Place the protective cover if attached, on the lamp immediately before or after removal of the lamp.



- Do not use where volatiles are present (otherwise it could cause fire or explosion)
- When a lamp has been used for longer than its rated life, it must be replaced. The risk of lamp breakage increases (otherwise it could cause lamp



On disposal, inform the recycler that the lamp is filled with high pressure gas.

### **USHIO**

### ■ USHIO AMERICA, INC.

5440 Cerritos Avenue, Cypress, CA 90630, U.S.A. TEL +1 714-236-8600 FAX +1 714-229-3180 URL www.ushio.com

### ■ USHIO EUROPE B.V.

Breguetlaan 16-18, 1438 BC Oude Meer, the

TEL +31 20-446-9333 FAX +31 20-446-0360 URL www.ushio.eu/

### ■ USHIO ASIA PACIFIC PTE. LTD.

28 Genting Lane, #05-05, Platinum 28, Singapore

TEL +65 6274-5311 FAX +65 6274-5300 URL www.ushioasiapacific.com/

### ■ USHIO ASIA PACIFIC (THAILAND) LTD.

202 The Le Concorde Tower, 20th Floor, Room No.2006, Ratchadapisek Road, Huaykwang, Bangkok 10320 Thailand TEL +66 2-694-1440 FAX +66 2-694-1770

### ■ USHIO TAIWAN, INC.

URL www.ushioasiapacific.com/

8F, No.4, Sec.1, Zhongxiao W.Rd., Taipei 10041, Hang Seng Bank Tower, 10/F, 1000 Lujiazui Ring Road, Pudong New Area, Shanghai, 200120,

TEL +886-2-2312-3358 FAX +886-2-2312-3858 TEL +86 21-6841-1135 FAX +86 21-6841-1150 URL www.ushio.com.tw/ URL www.ushio.com.cn/

### ■ USHIO KOREA, INC.

URL www.ushio.co.kr/

Gangnam-daero

(Seocho-dong, Deokheung Bldg), 14F, 363, SuitesA, E, 10/F, Building A, Honglong Century Plaza, NO.3001, HePing Road, LuoHu District, ShenZhen, 518001 P.R.C. Seocho-gu, Seoul, 137-858 Rep. of Korea TEL +82 2-587-1115 FAX +82 2-587-1118

TEL +86 755-8207-0162 FAX +86 755-8207-0161 URL www.ushio.com.cn/

■ USHIO HONG KONG LTD.

URL www.ushio.com.hk

■ USHIO SHANGHAI, INC.

■ USHIO SHENZHEN, INC.

Suites 3113-14, 31/F, Tower 6, The Gateway, 9

TEL +852 2756-7880 FAX +852 2798-9861

Canton Road, Tsim Sha Tsui, Kowloon, Hong Kong

1604K(2)

The specifications on this sheet supercede all previously published specifications and may be subject to change for design and specification improvement without prior notice

### USHIO

# UXL-151H

USHIO Xenon Lamp



**Specification Sheet** 

### Features & Benefits

- Enhanced electrodes design for precise positioning and high arc stability.
- Improved manufacturing process enables extended life.
- USHIO developed product with tightly controlled ISO quality processes.

### Applications

- Spectroscopic Analysis
- Microscopy
- Solar Simulator
- Boroscopy
- Machine Vision

## UXL-151H

### Model

UXL-151H

### Initial Specifications

Wattage Power Range	W	150
Rated Lamp Current	Α	7.5
Operating Voltage **3	V	20±2.5
Useful Power Range	Α	7~8

3 As the arc gap increases by electrode evaporation, lamp voltage increases.

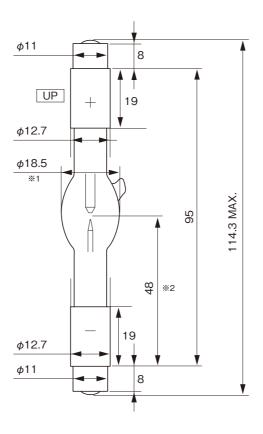
### Specifications

Cold Arc Gap	mm	2.1
Weight	g	44
Spectral Type	_	Ozon Generating
Avg Rated Life *4	h	1200

\*\*4 Be sure to replace the lamp at the rated lamp life. Otherwise it could cause an injury if it bursts. Average rated life: represents the average life span when lit continuously at the rated power. The average rated life terminates then either ① or ② takes place. ① When the horizontal irradiance or total luminous flux are reduced to 70% of the initial values. ② When lighting is

# Intensity (Representative Values)

Horizontal Candle Power	cd	300
Total Luminous Flux	lm	4300
Color Temperature	K	6000



#1 Diameter excludes height of protuberance on lamp bulb.
#2 Length to the center of the cold arc gap

### Operating Condition \*5

### ☐ Power Supply

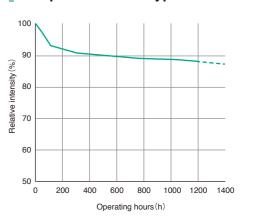
Power Supply	Constant Power Control (suggested)	
Current Ripple	P-P, %MAX	3
Trigger Voltage **6	Min, kV AC	35
Supply Voltage **7	Min, V	120

#### Lamp House

Lamp House		
Position	0	Vertical ±15
FUSITION		Horizontal ±15
Base Temprature	°C, MAX	200
Forced Cooling **8	None	

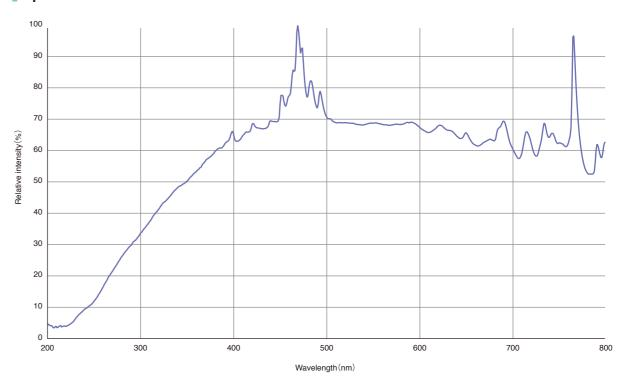
- %5 Use in well-designed and power supply. Otherwise it may cause lamp bursts or shorten life.
- #6 Voltage to ignite lamp. Exhausted lamp needs higher voltage to be ignited as electrodes evaporation.
- $\ensuremath{\%7}$  Open circuit voltage to light the lamp.
- \*8 Ensure that the lamp house air is properly exhausted.

### Lamp Life Curve (Typical Value) \*9



※9 Horizontal luminous intensity at continuous use. Frequent switch may cause shorter life.

### Spectral Distribution \*10



%10 Reference value at horizontal measurement.